

Finding Long Lost Lexell's Comet: The Fate of the First Discovered Near-Earth Object

Quan-Zhi Ye (叶泉志)^{1,2}, Paul A. Wiegert^{3,4}, and Man-To Hui (许文韬)⁵

Division of Physics, Mathematics and Astronomy, California Institute of Technology, Pasadena, CA 91125, USA; qye@caltech.edu

Infrared Processing and Analysis Center, California Institute of Technology, Pasadena, CA 91125, USA

Department of Physics and Astronomy, The University of Western Ontario, London, Ontario N6A 3K7, Canada

Centre for Planetary Science and Exploration, The University of Western Ontario, London, Ontario N6A 5B8, Canada

Department of Earth, Planetary and Space Sciences, UCLA, Los Angeles, CA 90095-1567, USA

Received 2017 December 14; revised 2018 February 16; accepted 2018 February 20; published 2018 March 22

Abstract

Jupiter-family Comet D/1770 L1 (Lexell) was the first discovered Near-Earth Object (NEO) and passed the Earth on 1770 July 1 at a recorded distance of 0.015 au. The comet was subsequently lost due to unfavorable observing circumstances during its next apparition followed by a close encounter with Jupiter in 1779. Since then, the fate of D/Lexell has attracted interest from the scientific community, and now we revisit this long-standing question. We investigate the dynamical evolution of D/Lexell based on a set of orbits recalculated using the observations made by Charles Messier, the comet's discoverer, and find that there is a 98% chance that D/Lexell remains in the solar system by the year of 2000. This finding remains valid even if a moderate non-gravitational effect is imposed. Messier's observations also suggest that the comet is one of the largest known near-Earth comets, with a nucleus of \gtrsim 10 km in diameter. This implies that the comet should have been detected by contemporary NEO surveys regardless of its activity level if it has remained in the inner solar system. We identify asteroid 2010 JL₃₃ as a possible descendant of D/Lexell, with a 0.8% probability of chance alignment, but a direct orbital linkage of the two bodies has not been successfully accomplished. We also use the recalculated orbit to investigate the meteors potentially originating from D/Lexell. While no associated meteors have been unambiguously detected, we show that meteor observations can be used to better constrain the orbit of D/Lexell despite the comet being long lost.

Key words: comets: individual (D/1770 L1 (Lexell)) – meteorites, meteors, meteoroids – minor planets, asteroids: individual (2010 JL33)

Supporting material: animation

1. Introduction

Jupiter-family Comet D/1770 L1 (Lexell) was the first known Near-Earth Object (NEO).6 Found by Charles Messier (Messier 1776) and named after its orbit computer Anders Johan Lexell (Lexell 1778), D/Lexell approached to a distance of only 0.015 au from the Earth on 1770 July 1, a record that has not been surpassed by any known comet so far. Although the orbit calculated by Lexell showed a period of 5.58 years, the comet was not seen after 1770. In his celebrated work, Lexell (1778) suggested that a close approach to Jupiter in 1779 had perturbed the comet into a high perihelion orbit, while the comet was behind the Sun as seen from the Earth during its 1776 perihelion and was therefore unobservable. This result was confirmed by Johann Karl Burckhardt (Burckhardt 1807), winning him a prize dedicated to this problem offered by the Paris Academy of Sciences. The work by Le Verrier (1844a, 1844b) reconfirmed the results by Lexell and Burckhardt and provided a very complete review of the matter.

Despite the consensus that D/Lexell has evolved into a very different orbit, the interest about the fate of the comet is long-lived. Some 80 years later, Chandler (1889, 1890) suggested that the newly discovered 16P/Brooks could be the return of D/Lexell. It took another 15 years for Poor (1905) to

demonstrate that such linkage was unlikely. After the 1950s, the development of meteor astronomy sparked searches for meteor activity associated with D/Lexell (Nilsson 1963; Kresakova 1980; Carusi et al. 1982, 1983; Olsson-Steel 1988), although no definite conclusions have been reached.

Recent years have witnessed tremendous progress in the studies of NEOs and their dust production. We have reached 90% completion of NEOs greater than 1 km in diameter (Jedicke et al. 2015). Some 800 meteoroid streams have been reported by various radio and video meteor surveys (Jenniskens 2017), many without an identified parent NEO. These new data would benefit a renewed search for D/Lexell and/or its descendants. Here, we present a reexamination of this topic using the original observations of D/Lexell and the most recent observations of NEOs and meteor showers.

2. Reconstruction of Orbit

Almost all of the surviving astrometric measurements of D/Lexell were made by Messier, who observed the comet from his discovery of it on 1770 June 14 through October 3, when he was also the last astronomer to observe the comet. As we have no reason to believe that the few other measurements would be of significantly higher quality than Messier's, we focus exclusively on Messier's observations, which are available from *Memoires de l'Academie Royale des Sciences* (Messier 1776; see Table 1). These observations were taken in 18th century Paris, so they referred to the Paris meridian, which is 2°20′14″ east of the now-used Greenwich meridian. The astronomical time in the 18th century also started at noon. We correct for the different meridian and time definitions and

⁶ The first observed NEO known to date is Comet 1P/Halley, recorded by Chinese chroniclers in 240 BC (e.g., Stephenson & Yau 1985).

⁷ Comets C/1491 B1 and P/1999 J6 (SOHO) may have passed closer than D/Lexell at their respective close approach to the Earth in 1491 and 1999, but their orbits are somewhat uncertain; therefore, the approach distance of each comet cannot be precisely calculated.

Table 1Messier's Observations of D/Lexell, Precessed to J2000 Epoch

Time (UT)	R.A.	Decl.	Note
1770 Jun 14.97256	18h24m52.9s	-16'39'54"	
1770 Jun 15.96809	18 25 06.7	$-16\ 22\ 54$	
1770 Jun 17.95989	18 25 32.7	$-15\ 40\ 59$	
1770 Jun 20.93853	18 26 22.7	$-14\ 13\ 33$	
1770 Jun 21.92948	18 26 44.0	$-13\ 34\ 18$	•••
1770 Jun 22.92798	18 27 11.2	$-12\ 43\ 16$	•••
1770 Jun 23.00022	18 27 14.8	$-12\ 39\ 34$	•••
1770 Jun 26.05458	18 29 33.1	-08 22 30	•••
1770 Jun 28.04442	18 32 46.5	-02 04 19	
1770 Jun 28.94253	18 35 42.7	+03 20 00	
1770 Jun 29.99314	18 42 02.1	$+14\ 57\ 42$	
1770 Jun 30.99575	18 58 35.1	+37 48 06	estimated without instrument during break in clouds
1770 Jul 01.99588	21 34 06.1	+78 01 52	estimated without instrument
1770 Jul 03.95447	06 13 37.5	+48 58 23	estimated without instrument while at Minister of State's house
1770 Aug 03.12079	06 39 59.4	+22 18 30	
1770 Aug 04.10822	06 41 36.5	+22 13 39	
1770 Aug 05.08575	06 43 11.3	+22 09 53	
1770 Aug 06.10375	06 45 04.7	+22 04 34	•••
1770 Aug 07.09749	06 46 52.0	+22 00 36	comet viewed with difficulty, observations doubtful
1770 Aug 08.11111	06 48 50.5	+21 55 37	•••
1770 Aug 09.09021	06 50 43.5	+21 50 28	•••
1770 Aug 10.11031	06 52 55.4	+21 44 45	
1770 Aug 11.08690	06 54 56.0	+21 42 28	
1770 Aug 12.09311	06 57 05.7	+21 37 54	
1770 Aug 13.10910	06 59 20.7	+21 32 43	
1770 Aug 15.10289	07 03 59.9	+21 23 14	•••
1770 Aug 16.14878	07 06 26.5	+21 18 06	•••
1770 Aug 19.10084	07 13 50.3	+21 03 43	
1770 Aug 20.10693	07 16 24.9	+20 58 18	
1770 Aug 27.14605	07 35 16.5	+20 17 51	
1770 Aug 29.10749	07 40 35.2	+20 05 09	•••
1770 Aug 30.13372	07 43 25.3	+19 59 02	
1770 Aug 31.11045	07 46 04.3	+19 51 29	•••
1770 Sep 01.10342	07 48 48.1	+19 45 00	
1770 Sep 05.12152	07 59 36.1	+19 16 25	
1770 Sep 06.11063	08 02 15.3	+19 08 25	
1770 Sep 09.15815	08 10 13.7	+18 45 37	
1770 Sep 10.12304	08 12 45.4	+18 37 40	
1770 Sep 11.17852	08 15 17.4	+18 28 51	
1770 Sep 11.17632	08 25 10.9	+17 58 33	
1770 Sep 18.15534	08 32 32.8	+17 33 54	
1770 Sep 19.13952	08 34 52.0	+17 25 19	
1770 Sep 19.13932 1770 Sep 20.13174	08 37 10.3	+17 18 47	
1770 Sep 20.13174 1770 Sep 21.14191	08 39 27.4	+17 10 37	•••
1770 Sep 21.14191 1770 Sep 30.13505	08 58 18.1	+15 57 48	
1770 Oct 02.13471	09 02 06.5	+15 37 48 +15 42 05	····
1770 Oct 02.13471 1770 Oct 03.14878	09 04 00.8	+15 42 05 +15 33 40	
1//0 OCt 03.140/0	09 04 00.0	+13 33 40	•••

Note. All observations were taken at Paris (Minor Planet Center Observatory Code 007).

Table 2
Orbit of D/Lexell Calculated by This Work and Le Verrier (1844a, 1844b), Both in Ecliptic J2000 Reference Frame

	Epoch (TT)	t _p (TT)	q (au)	е	i	Ω	ω	Mean residual
This work	1770 Aug 14.0	1770 Aug 14.05 ±0.03 day	0.6746 ± 0.0003	0.7856 ±0.0013	1°550 ±0°004	134°.50 ±0°.12	224°98 ±0°12	35."4
Le Verrier (1844a, 1844b)	1770 Aug 14.0ª	1770 Aug 14.04	0.6744	0.7861	1°55	134°47	225°02	

Note. Orbital elements listed in the table are epoch, time of perihelion passage (t_p) , perihelion distance (q), eccentricity (e), inclination (i), longitude of the ascending node (Ω) , and argument of perihelion (ω)

^a May be 1770 August 14.5 due to hour ambiguity.

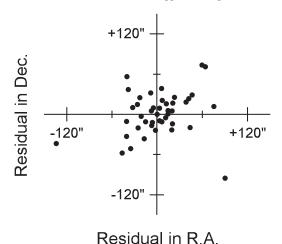


Figure 1. Astrometric R.A. and decl. residuals of Messier's observations with respect to our best-fit solution in Table 2.

assume the positions Messier reports refer to the epoch of the observation, which we precessed to the J2000 epoch. The corrected positions are tabulated in Table 2.

The orbit of comet is calculated using the FindOrb package developed by Bill Gray⁸ and is tabulated in Table 2. Time differences between the reported observations, Terrestrial Time (TT) and Barycentric Dynamical Time (TDB) used in the numerical integrations are also being handled by FindOrb, which in turn uses the conversion table given in Meeus (1991, p. 72). Original notes from Messier indicated that observations on 1770 June 30, July 1, July 3, and August 7 are less accurate; these observations are excluded for our calculation. All other observations are used unweighted, assuming an astrometric precision of 1 arcmin.9 The root mean square (rms) of the residuals for the best fit is 35" (Figure 1). To determine the likely trajectory of the comet after its close approach to Jupiter, we also computed the orbit covariance, which represents the statistical orbital uncertainty as estimated from the observational data. We generate 10000 clones from the orbit covariance using a Monte Carlo scheme and integrate them to the year of 2000 using the RADAU integrator (Everhart 1985). The gravitational perturbations of the Sun, the Earth– Moon system with the Earth and the Moon being considered as two separate bodies, and seven other major planets are included in the force model. We find that by the year 2000, only 2.0% of the clones had escaped or been destroyed, while 85% remained bound to the Sun with perihelion q < 3 au, 40% having q within the Earth's orbit. When the same number of clones are run, each with randomly assigned non-gravitational constants of $A_1 = \pm 1.0$, $A_2 = \pm 1.0$ and $A_3 = 0.0$ (in units of 10^{-8} au day⁻² (Marsden et al. 1973)), 2.3% are lost or destroyed by 2000, while 83% remain bound with q < 3 au, 45% with q < 1 au. Previously, it was assumed that the 1779 encounter between D/Lexell and Jupiter moved it out of the inner solar system. This encounter certainly occurred but not all of our clones suffer strong perturbations: only 1.8% are

unbound after the encounter, while 89% remain bound with q < 3 au, and 68% are bound with q < 1 au (Figure 2). We verified this result with an independent integrator running on the Bulirsch-Stoer algorithm (Bulirsch & Stoer 1966), whereas the Earth-Moon system is considered as a single mass. In this case, 3.7% of clones have escaped the solar system or been destroyed by solar/planetary impacts by 2000, which is in line with the earlier result. The predominant majority of the surviving clones remain in Jupiter-family comet (JFC) like orbits (Figure 3).

Contrary to previous estimates, our statistics-based simulations argue that it is quite probable that D/Lexell remains in the inner solar system. This argument remains valid even if we assume some non-gravitational effects such as are typically found on comets. Could D/Lexell still be wandering in the solar system?

3. Physical Characteristics of D/Lexell

To discuss the visibility of D/Lexell after 1770, we must first examine the intrinsic brightness of the comet. A highly complete compilation of brightness estimates and other morphological quantities of D/Lexell during its 1770 apparition is provided by Kronk (1999) and is tabulated in Table 3, with a few additional details extracted from Messier (1776). If we fit the observations with the standard formula (e.g., Everhart 1967; Hughes 1987), $m = M_1 + 5\log_{10}\Delta + 10\log_{10}r_{\rm H}$, where M_1 is the absolute total magnitude of the comet, Δ is geocentric distance and $r_{\rm H}$ is heliocentric distance (both in au), we find $M_1 = 7$ (see Figure 4). This would make D/Lexell one of the brightest comets (in terms of absolute total magnitude) that approach the Earth. 1P/Halley, for instance, has $M_1 = 5.5$.

The total magnitude also provides a way to constrain the size of D/Lexell. This can be done by looking at comets whose brightness and activity have been accurately measured, such as those that have been visited by spacecraft. Based on the correlation presented in Figure 5, we infer the active area of the nucleus of D/Lexell is 50–1600 km². This translates to a nucleus of 4–22 km in diameter taking that the fractional active area must be smaller than 1. If we take an active fraction of 0.2 (which is on the high end of typical values, see A'Hearn et al. 1995), the corresponding diameter is 9–50 km.

Messier (1776) also documented the apparent size of the coma and the existence of a tail in detail (summarized in Table 3). This enables us to model what he saw, at least at a qualitative level. Model images are created using the Monte Carlo dust code developed in Ye & Hui (2014), using two sets of input parameters representing different levels of cometary activity (Table 4). Note that the gas component is not included in the model, as observations by Messier and others reveal a largely continuous spectrum (e.g., "silver-colored" noted by James Six, see Kronk 1999) consistent with a dominance of scattered light from dust particles. The model images, shown in Figure 6, suggest that the activity of D/Lexell was close to average level. There is some degree of inconsistency between Messier's observations and the model images toward 1770 August, where a tail is clearly seen in the model images but was not reported by Messier, despite his apparent efforts to look for one. We attribute this inconsistency to the interference from the last quarter Moon, as D/Lexell was also a morning target at that time. The tail was reported on and after August 18/19 as the Moon moved to the conjunction (the New Moon was on 1770 August 20).

⁸ https://www.projectpluto.com/find_orb.htm

This value is assigned empirically as it is not otherwise retrievable; however, considering that the angular resolution of human eye is about 1' (Yanoff et al. 2009) and a telescope-equipped Messier must be able to achieve better resolution, the assumption of 1' is reasonable. Most of Messier's reported observations are performed with small micrometer-equipped refracting telescopes by comparing with nearby reference stars, though a few listed as "measured without instrument" were naked-eye observations.

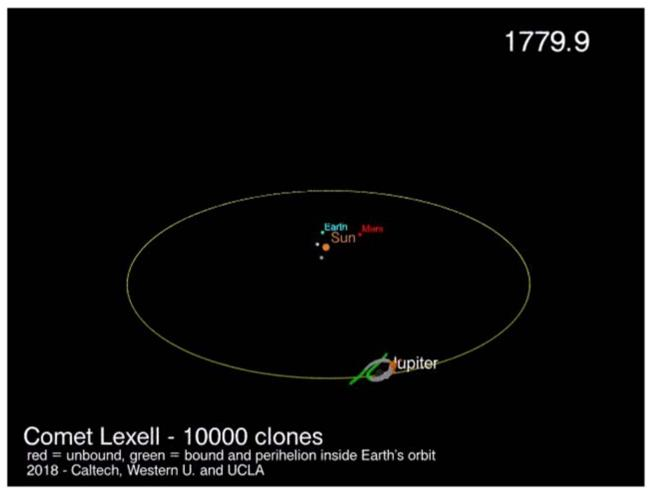


Figure 2. Motions of 10000 clones of D/Lexell from 1770 to 1790. Orange dots indicate ejected clones; gray dots indicate bound clones with perihelion outside Earth's orbit; and green dots indicate bound clones with perihelion inside Earth's orbit. It can be seen that most clones stay bound to the Solar System after the 1779 encounter with Jupiter. The accompanying animation begins in 1770.9 and ends in 1789.9. The duration is 28 s.

(An animation of this figure is available.)

4. In Search of D/Lexell and Its Descendant

If D/Lexell remains in the inner solar system and simply stopped being active, there is a good chance that it might have been recovered by modern NEO surveys as an asteroid, given the large size of the nucleus. To test this hypothesis, we examined the orbits of known asteroids and compared them to the orbit of D/Lexell. This was done by integrating the orbits of these asteroids to 1770 and computing their Southworth-Hawkins dissimilarity criterion, or the *D*-criterion (Southworth & Hawkins 1963, denoted as D_{SH} hereafter) against D/Lexell. The D-criterion is a quantitative measure of the similarity of two orbits, with smaller D's indicating more similar orbits. There are several variants of the original Southworth & Hawkins (1963) version of *D*-criterion, but as we only intend to use the D-criterion as a relative metric, the difference among these variants is unimportant for our purpose. Therefore, we simply adopt the original expression introduced by Southworth & Hawkins. Here, we focus at NEOs of 1 km or larger as D/Lexell is likely a km-sized object as discussed above. To ensure we only examine asteroids with well-determined orbits, we focus on asteroids with orbit uncertainty number $U \leqslant 2$ (Minor Planet Center 1995).

It is usually assumed that objects with *D*-criterion smaller than a certain value are likely related. However, this critical

value is dependent to the size of the sample and orbital background, which varies from cases to cases. Here, we start with a generous cut-off of $D_{\rm SH} \leqslant 0.2$ for further examination. This particular value is loosely chosen based on the results of previous experiments (c.f. Drummond 2000), which suggested a range of optimal cutoffs to be in the range of 0.1 to 0.2. Following the discussion in Wiegert & Brown (2004) and Ye et al. (2016a), we determine the expected number of associations with smaller D's, $\langle X \rangle$. This is done in two steps: first, a set of synthetic NEO populations are generated using Greenstreet (2015)'s de-biased NEO population model; second, the number of synthetic objects ($\langle X \rangle$) that have $D_{\rm SH}$ smaller than that of the proposed linkage is calculated.

We identify four objects that are in the proximity of D/Lexell in the $D_{\rm SH}$ space: 2010 JL₃₃ ($D_{\rm SH}$ = 0.087), 1999 XK₁₃₆ ($D_{\rm SH}$ = 0.104), 2011 LJ₁ ($D_{\rm SH}$ = 0.171), and 2001 YV₃ ($D_{\rm SH}$ = 0.198), each has a $\langle X \rangle$ of 1 in 125, 1 in 3, 6 in 1, and 14 in 1, respectively (Table 5). However, the readers should bear in mind these numbers only represent the *expected* number of associations one can find in a NEO population model where a large number of NEO population samples are generated; in reality, one must consider the probability of chance alignments. If we assume the local orbital distribution follows Poisson statistics, the probability of finding at least one paired object

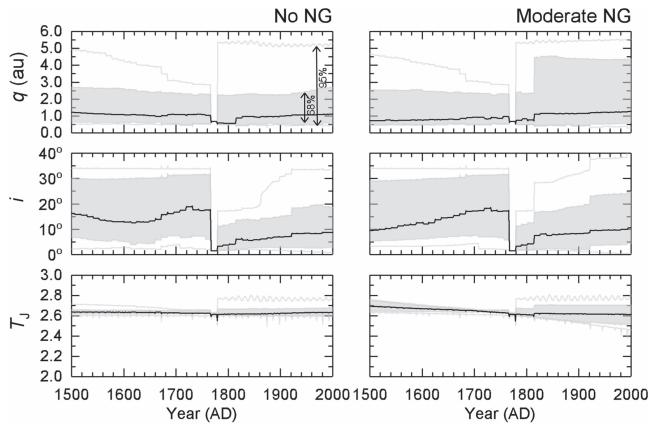


Figure 3. 68% and 95% probability contours of D/Lexell's evolutionary path over 1500–2000 AD, assuming no non-gravitational effect (left) and non-gravitational effect (right), with $\mathcal{A}_l=10^{-8}$ au d^{-2} , $\mathcal{A}_2=10^{-8}$ au d^{-2} , which is on the upper range of typical values for JFCs (c.f. Yeomans et al. 2004). The black curve represents the median path.

 Table 3

 Brightness Estimates and Other Morphological Quantities of D/Lexell Reported by Various Observers

Date (1770)	Size of Central Condensation ^a	Coma size	Tail	Magnitude	Observer
Jun 14/15				5	Messier
Jun 17/18	22"	5'23"	N		Messier
Jun 22/23	33"	18′	N		Messier
Jun 24/25	1′15″	27′		2	Messier
Jun 27/28	•••	0°.5	N		S. Dunn
Jun 29/30	1′22″	54′	•••		Messier
			N	<1 ^b	W. Earl
Jul 1/2	1′26″	2°23′	N		Messier
Aug 2/3	54"	15′	N		Messier
Aug 11/12 ^c	43"	3′36″			Messier
Aug 12/13			N	4–5	Messier
Aug 18/19	38"		Y	•••	Messier
Aug 19/20			Y	•••	Messier
Aug 25/26 ^c			Y, 1°	•••	Messier
Aug 27/28				5–6	Messier

Notes. Extracted from Kronk (1999) unless otherwise noted.

^a Called "nucleus size" in the original document, but by no means were the 18th century observers really observing the actual nucleus of the comet, as the nucleus would be about 1000 km in size which is highly unlikely. There is also no reason to believe that Messier and his colleagues could separate the actual nucleus from the coma using 18th century technology.

b The original text was "...larger than a star of the first magnitude," our interpretation is that the comet was at 1st magnitude, as a star would be a point source and would not have measurable size. On the other hand, J. Six's observation on July 2.0 noted "...appeared as large as the planet Jupiter," which we interpreted as a description of the spatial size of the cometary nucleus, as Jupiter is an extended source and its spatial size (\sim 1') is comparable to other observations of D/Lexell near this date.

^c Extracted from Messier (1776).

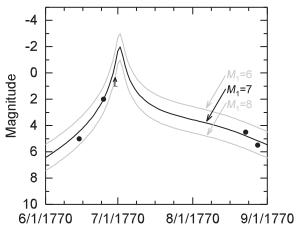


Figure 4. Observed and fitted light-curve of $\mathrm{D}/\mathrm{Lexell}$ during its 1770 apparition .

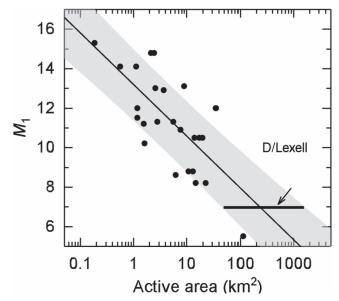


Figure 5. Correlation between absolute total magnitude (a measure of the productivity of dust and gas) of the comet and size of active area on the the comet. Shaded area represents 1σ prediction level. Absolute total magnitudes are extracted from the JPL Small-Body Database (https://ssd.jpl.nasa.gov/sbdb.cgi). Cometary nucleus size and fraction of active area are extracted from Tancredi et al. (2006) except for 1P/Halley (van Nes 1986). Only comets with quality class QC \leqslant 3 are used (see the description of Table 2 in Tancredi et al. 2006).

due to chance is then

$$P(n \geqslant 1) = e^{-\langle X \rangle} \sum_{n=1}^{\infty} \frac{\langle X \rangle^n}{n!}.$$

Here, we note that the assumption of Poisson statistics will be valid as long as the rate of object-pair due to chance is constant across the local orbital space, a region that can be understood as a quasi-infinitesimal region in the orbital space where NEO orbits are nearly uniformly distributed.

We derive the probabilities of chance alignments of 2010 JL_{33} , 1999 XK_{136} , 2011 LJ_1 and 2001 YV_3 to be 0.8%, 26%, 99.8%, \sim 100%, respectively. Apparently, 2010 JL_{33} is the most promising candidate as D/Lexell's descendant. 2010 JL_{33} has a diameter of 1.8 km and an albedo of 0.047, with a rotation period of 9.41 h (Blaauw et al. 2011; Mainzer

 Table 4

 Input Parameters for Monte Carlo Simulation of Coma Morphology

	Normal	Low activity
Dust size range (μm)	1–100	1–100
Dust size index	-3.6	-3.6
Dust bulk density (kg m ⁻³)	2000	2000
Dust production-heliocentric distance exponent	-4.0	-4.0
Mean ejection speed of 1 μ m sized dust at 1 au (m s ⁻¹)	400	40
Activate $r_{\rm H}$ (au)	2.3	1.4
Example comet	67P/Churyumov– Gerasimenko ^a	209P/ LINEAR ^b

Notes.

et al. 2011), which is compatible to a large nucleus of D/Lexell and typical properties of cometary nuclei (Snodgrass et al. 2006; Mommert et al. 2015). By contrast, 1999 XK₁₃₆ has a smaller diameter of 0.8 km and a similarly low albedo of 0.020 (Mainzer et al. 2014) with unknown rotation period. The physical properties of the less statistically significant associations, 2011 LJ₁ and 2001 YV₃, are not known.

The orbit of 2010 JL₃₃ is very well constrained thanks to Doppler observations taken by NASA's Goldstone Solar System Radar in 2010. Integration of 2010 JL₃₃ back to the year of 1770 shows little dispersal: 1σ dispersion from nominal is only 2×10^{-5} au. However, with this orbit, 2010 JL₃₃ does not approach the Earth at the correct time to be D/Lexell. Could it be cometary non-gravitational effects that placed D/Lexell on the present orbit of 2010 JL₃₃?

To test this hypothesis, we attempt to link Messier's observations of D/Lexell to modern observations of 2010 JL₃₃. This is first done by integrating the orbit of 2010 JL₃₃ backwards in time while applying some degree of non-gravitational effect, assuming that the effect remains constant over time. A wide range of parameter space is tested, covering from $A_x = 10^{-12} - 10^{-6}$ au d⁻² (where x = 1 - 3denotes radial, transverse and the normal directions, c.f. Marsden et al. 1973) which encompass almost all known values of nongravitational forces (Yeomans et al. 2004; Hui et al. 2015), including 10 million different combinations of A_r . We find that a modest degree of non-gravitational effect is sufficient to bring the orbit of 2010 JL₃₃ into a configuration qualitatively resembling D/Lexell's 1770 passage (Figure 7). However, getting a precise match proves much more challenging and has not yet been successfully accomplished with the constant non-gravitational model. We then consider a simple time-varying non-gravitational model: D/Lexell would initially be affected by non-gravitational effect until the epoch of t_{deact} , at which point the comet deactivates and non-gravitational effect disappears. This model, however, does not yield considerably better match than the constant nongravitational model. We also attempt to link D/Lexell to 2010 JL₃₃ using an orbital determination program such as FindOrb, which is also unsuccessful.

Much of the difficulty arises from the fact that the models of 2010 JL_{33} experience a series of moderately close encounters with Jupiter during the \sim 200 years in question. Consequently, the final result is extremely sensitive to the details of these encounters. This makes the search for a best fit very complicated, fraught with local minima and sharp gradients.

^a Ishiguro (2008).

^b Ye et al. (2016b).




Figure 6. Model images of D/Lexell created using two sets of input parameters representing normal and low levels of cometary activity as compared to Messier's observation. For comparison, the apparent size of the Moon is drawn at the upper-left corner. For the depiction of Messier's observations, filled circles in light gray represent the coma, while dots in dark gray represent the central condensation described as the "nucleus" by Messier (as discussed in the notes of Table 3). The relative position of the central condensation to the coma was not provided by Messier and is arbitrarily drawn.

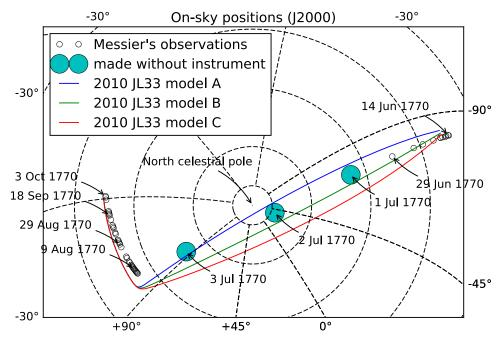


Figure 7. A comparison of the on-sky paths of some of the non-gravitational models of 2010 JL_{33} with the D/Lexell observations taken by Messier, most taken with the aid of a micrometeor equipped refracting telescope. Blue circles indicate those he made without instrumental aid, because of substantial cloud or in the case of those of July 3, because he was away from the observatory at a dinner with the Minister of State.

Table 5
Orbit of D/Lexell (Calculated by this Work) Compares to Four Possible Associations: 2010 JL_{33} , 1999 XK_{136} , 2011 LJ_1 , and 2001 YV_3 , Ordered by their D_{SH} with Respect to D/Lexell

	Epoch (TT)	t _p (TT)	q (au)	e	i	Ω	ω	$D_{ m SH}$	$\langle X \rangle$	$P(X \geqslant 1)$
D/Lexell	1770 Aug 14.0	1770 Aug 14.05	0.6746	0.7856	1°55	134°50	224°98			
2010 JL ₃₃	1770 Aug 14.0	1770 Jun 25.32	0.7120	0.7338	4°42	95°32	263°38	0.087	0.008	0.8%
1999 XK ₁₃₆	1770 Aug 14.0	1771 Aug 24.65	0.7003	0.7073	2°57	71°75	291°58	0.104	0.3	26%
2011 LJ ₁	1770 Aug 14.0	1771 Jul 15.89	0.7290	0.6970	8°28	146°86	207°.75	0.171	6	99.8%
2001 YV ₃	1770 Aug 14.0	1771 Jan 30.41	0.5438	0.7193	5°45	114°05	236°.71	0.198	14	$\sim \! 100\%$

Note. All elements are in ecliptic J2000 reference frame. Orbital elements listed in the table are epoch, time of perihelion passage (t_p) , perihelion distance (q), eccentricity (e), inclination (i), longitude of the ascending node (Ω) , and argument of perihelion (ω) . Also listed are the D_{SH} values with respect to D/Lexell, the expected number of km-sized NEOs with smaller D_{SH} $(\langle X \rangle)$, and probability of chance alignment $P(X \geqslant 1)$.

5. Meteors from D/Lexell

Another way to trace D/Lexell is to search for its dust footprint, detectable to the observers on the Earth as meteors. This is possible because the Earth passes close to D/Lexell's 1770 orbit twice a year, with minimum orbit intersection distance of 0.015 au in July and 0.024 au in December. The detection or non-detection of meteors from D/Lexell can be used to better constrain the orbit of the comet, as it can reveal orbital solutions of D/Lexell that are compatible or incompatible with such meteors. The presence of meteor activity can also give critical information regarding whether D/Lexell was deactivated or disintegrated at some point.

However, the chaotic nature of D/Lexell's orbit remains a major burden. As will be shown in the following, even for the period of 1767–1779 (when D/Lexell's trajectory is relatively well known), the outcome of meteor activity prediction is extremely dependent to the initial position of the parent. We approach this problem by generating 10 clones from the covariance matrix of the orbit and simulate the meteor activities from these clones. (Generating more clones becomes more computationally expensive, and we believe that 10 clones still

permit a reasonable result to be derived.) The simulation uses the same setup described in Section 2, except that radiation pressure and the Poynting-Robertson effect are now considered. We focus on the meteoroids produced by D/Lexell (and its clones) after 1767, the year that the comet was placed on its Earth-approaching orbit after a close encounter with Jupiter. Each of the 10 clones is integrated from 1770 back to 1767 as well as forward to the end point of the simulation, which we choose as the year of 2000. During the integration, each clone releases meteoroids at each of its respective perihelion passages following the meteoroid/dust ejection model described in Section 3, except that the range of meteoroid size is from 1 mm to 10 cm and the size index is -2.8. The size of the meteoroids adopted here is slightly larger than similar studies because of the low encounter speed of the meteoroids, which means larger meteoroids are needed to produce the same amount of light; the size index of -2.8 is used as appropriated to meteoroids at such sizes (McDonnell et al. 1987). Meteoroids are integrated alongside with their parent clones, meteoroids that approach the Earth are recorded following the procedure described in Vaubaillon et al. (2005).

Clone	D_{SH} to nominal orbit	Center time (UT)	Duration	Geocentric radiant	Trail	ZHR
1	0.0016			q = 0.6742 au, $e = 0.7872$, $i = 1.55$		
		1832 Aug 23 19:37	1 hr	$\alpha = 266^{\circ}, \delta = +24^{\circ}, v_G = 13 \text{ km s}^{-1}$	1781	110
		1852 Jul 13 08:32	3 hr	$\alpha = 274^{\circ}, \ \delta = -16^{\circ}, \ v_G = 17 \ \mathrm{km \ s}^{-1}$	1770, 1776	50
		1864 Aug 8 11:15	3 hr	$\alpha = 268^{\circ}, \ \delta = -2^{\circ}, \ v_G = 12 \ \text{km s}^{-1}$	1770, 1776	20
		1887 Jul 7 19:25	8 hr	$\alpha = 265^{\circ}, \delta = -14^{\circ}, v_G = 16 \mathrm{km s^{-1}}$	1788	110
		1888 Jul 7 08:40	12 hr	$\alpha = 265^{\circ}, \ \delta = -14^{\circ}, \ v_G = 16 \ \mathrm{km \ s^{-1}}$	1788	350
		1947 Aug 21 19:26	6 hr	$\alpha = 196^{\circ}, \ \delta = -59^{\circ}, \ v_G = 12 \ \mathrm{km \ s^{-1}}$	1851, 1858	30
		1953 Aug 25 12:04	8 hr	$\alpha = 192^{\circ}, \ \delta = -58^{\circ}, \ v_G = 13 \ \mathrm{km \ s^{-1}}$	1845, 1851	40
		1958 Aug 28 17:37	4 hr	$\alpha = 238^{\circ}, \delta = -67^{\circ}, v_G = 12 \text{km s}^{-1}$	1888	30
		1993 Aug 26 20:23	1 day	$\alpha = 205^{\circ}, \delta = -50^{\circ}, v_G = 11 \text{ km s}^{-1}$	1864	90
2	0.0012			$q = 0.6742$ au, $e = 0.7867$, $i = 1.55^{\circ}$		
		1781 Aug 31 04:56	2 days	$\alpha = 261^{\circ}, \delta = -11^{\circ}, v_G = 10 \text{km s}^{-1}$	1770, 1776	120
3	0.0012			q = 0.6744 au, $e = 0.7868$, $i = 1.55$		
		1781 Aug 31 17:11	2 days	$\alpha = 260^{\circ}, \delta = -10^{\circ}, v_G = 10 \text{km s}^{-1}$	1770, 1776	270
4	0.0011	1701 4 21 02 21	2.1	q = 0.6744 au, $e = 0.7867$, $i = 1.56$	1550 1556	00
		1781 Aug 31 03:21	2 days	$\alpha = 261^{\circ}, \ \delta = -10^{\circ}, \ v_G = 10 \ \text{km s}^{-1}$	1770, 1776	90
5	0.0010	1701 A 20 10:24	2.4	q = 0.6744 au, $e = 0.7866$, $i = 1.55\alpha = 261^{\circ}, \delta = -10^{\circ}, v_G = 10 \text{ km s}^{-1}$	1770 1776	40
-		1781 Aug 30 19:24	2 days		1770, 1776	40
6	0.0005	1913 Jun 23 12:44	2 hr	$q = 0.6746$ au, $e = 0.7851$, $i = 1^{\circ}.55$ $\alpha = 277^{\circ}$, $\delta = -21^{\circ}$, $v_G = 26 \text{ km s}^{-1}$	1841	2200
				$\alpha = 277$, $\delta = -21$, $v_G = 26 \text{ km s}^{-1}$ $\alpha = 285^{\circ}$, $\delta = -25^{\circ}$, $v_G = 26 \text{ km s}^{-1}$		
		1918 Jan 7 07:00	2 hr		1826	12000
		1934 Jun 19 13:30	2 hr	$\alpha = 275^{\circ}, \ \delta = -21^{\circ}, \ v_G = 28 \text{ km s}^{-1}$	1872	2800
		1944 Jan 13 13:49	2 hr	$\alpha = 289^{\circ}, \ \delta = -25^{\circ}, \ v_G = 27 \text{ km s}^{-1}$	1914, 1919	5700
		1944 Jun 19 18:38	2 hr	$\alpha = 275^{\circ}, \ \delta = -21^{\circ}, \ v_G = 27 \text{ km s}^{-1}$	1883	1200
		1969 Jun 28 16:34	4 hr	$\alpha = 280^{\circ}, \delta = -21^{\circ}, v_G = 26 \mathrm{km s}^{-1}$	1857	2700
		1979 Jan 8 10:45	1 hr	$\alpha = 287^{\circ}, \delta = -25^{\circ}, v_G = 26 \text{km s}^{-1}$	1862	1600
Nominal o	orbit of D/Lexell in 1770: q	= 0.6746 au, $e = 0.7856$, $i = 0.6746$	= 1°55			
7	0.0006			q = 0.6747 au, $e = 0.7851$, $i = 1.55$		
		1894 Jan 4 20:40	6 hr	$\alpha = 285^{\circ}, \delta = -25^{\circ}, v_G = 25 \text{km s}^{-1}$	1782–1792	1600
		1908 Jan 10 04:56	2 hr	$\alpha = 286^{\circ}, \delta = -25^{\circ}, v_G = 27 \text{km s}^{-1}$	1857	1400
		1913 Jun 23 20:32	4 hr	$\alpha = 277^{\circ}, \ \delta = -21^{\circ}, \ v_G = 26 \ \mathrm{km \ s^{-1}}$	1841	2900
		1918 Jun 24 21:02	6 hr	$\alpha = 277^{\circ}, \ \delta = -21^{\circ}, \ v_G = 26 \ \mathrm{km \ s^{-1}}$	1831–1836	1400
		1928 Jun 21 09:40	4 hr	$\alpha = 276^{\circ}, \ \delta = -21^{\circ}, \ v_G = 28 \ \mathrm{km \ s}^{-1}$	1826	5900
		1933 Jun 21 18:29	6 hr	$\alpha = 276^{\circ}, \ \delta = -21^{\circ}, \ v_G = 27 \ \mathrm{km \ s^{-1}}$	1826	10000
		1969 Jan 5 19:17	1 day	$\alpha = 285^{\circ}, \ \delta = -25^{\circ}, \ v_G = 25 \ \mathrm{km \ s^{-1}}$	1867, 1872	430
		1970 Jul 2 02:47	12 hr	$\alpha = 282^{\circ}, \ \delta = -21^{\circ}, \ v_G = 25 \ \mathrm{km \ s^{-1}}$	1826, 1831	430
		1980 Jan 6 12:03	2 hr	$\alpha = 285^{\circ}, \delta = -25^{\circ}, v_G = 25 \mathrm{km s}^{-1}$	1867	4300
8	0.0011			q = 0.6749 au, $e = 0.7846$, $i = 1.55$		
		1939 Jan 11 19:38	2 hr	$\alpha = 287^{\circ}, \ \delta = -24^{\circ}, \ v_G = 27 \ \mathrm{km \ s^{-1}}$	1836	2400
		1949 Jan 5 01:04	1 hr	$\alpha = 284^{\circ}, \ \delta = -25^{\circ}, \ v_G = 26 \ \mathrm{km \ s^{-1}}$	1831	900
		1949 Jun 27 02:47	6 hr	$\alpha = 279^{\circ}, \delta = -21^{\circ}, v_G = 25 \mathrm{km s^{-1}}$	1770, 1776	340
9	0.0015			q = 0.6749 au, $e = 0.7841$, $i = 1.55$		
		1882 Jan 3 21:28	12 hr	$\alpha = 283^{\circ}, \ \delta = -25^{\circ}, \ v_G = 26 \ \mathrm{km \ s}^{-1}$	1802-1812	1200
		1913 Jul 27 01:42	12 hr	$\alpha = 294^{\circ}, \ \delta = -19^{\circ}, \ v_G = 19 \ \mathrm{km \ s^{-1}}$	1770, 1776	20
		1924 Dec 4 07:00	6 hr	$\alpha = 267^{\circ}, \ \delta = -26^{\circ}, \ v_G = 19 \ \mathrm{km \ s}^{-1}$	1776-1812	550
		1959 Jun 23 04:42	4 hr	$\alpha = 277^{\circ}, \ \delta = -21^{\circ}, \ v_G = 27 \ \mathrm{km \ s^{-1}}$	1908	2500
		1960 Jun 20 09:06	4 hr	$\alpha = 276^{\circ}, \delta = -21^{\circ}, v_G = 28 \text{ km s}^{-1}$	1918	4400
		1969 Jan 14 00:41	4 hr	$\alpha = 290^{\circ}, \delta = -24^{\circ}, v_G = 27 \text{ km s}^{-1}$	1913	5800
		1974 Jan 13 21:18	8 hr	$\alpha = 290^{\circ}, \ \delta = -24^{\circ}, \ v_G = 27 \ \mathrm{km \ s^{-1}}$	1776-1934	1800
		1979 Jan 13 23:44	2 hr	$\alpha = 290^{\circ}, \delta = -24^{\circ}, v_G = 27 \text{ km s}^{-1}$	1949	4800
		1983 Jul 7 06:10	8 hr	$\alpha = 285^{\circ}, \ \delta = -21^{\circ}, \ v_G = 24 \ \mathrm{km \ s^{-1}}$	1832-1872	6200
		1984 Jan 1 19:45	8 hr	$\alpha = 283^{\circ}, \ \delta = -25^{\circ}, \ v_G = 24 \ \mathrm{km \ s^{-1}}$	1776-1872	11000
		1984 Jul 1 10:36	2 hr	$\alpha = 282^{\circ}, \ \delta = -21^{\circ}, \ v_G = 25 \text{ km s}^{-1}$	1908	2800
		1989 Jul 7 01:56	8 hr	$\alpha = 285^{\circ}, \ \delta = -20^{\circ}, \ v_G = 24 \text{ km s}^{-1}$	1832–1867	7200
		1990 Jan 1 03:14	6 hr	$\alpha = 283^{\circ}, \ \delta = -25^{\circ}, \ v_G = 24 \text{ km s}^{-1}$	1832–1872	15000
10	0.0016			q = 0.6750 au, $e = 0.7840$, $i = 1.54$		
		1882 Jan 4 02:49	8 hr	$\alpha = 283^{\circ}, \ \delta = -25^{\circ}, \ v_G = 26 \text{ km s}^{-1}$	1807, 1812	900
		1913 Dec 12 16:47	12 hr	$\alpha = 274^{\circ}, \ \delta = -26^{\circ}, \ v_G = 19 \text{ km s}^{-1}$	1781–1802	40
		1710 Dec 12 10.77	12 111	~ 2, v = 20, r _G = 17 km s	1,01 1002	40

Table 6 (Continued)

Clone	D_{SH} to nominal orbit	Center time (UT)	Duration	Geocentric radiant	Trail	ZHR
		1924 Dec 4 06:45	6 hr	$\alpha = 267^{\circ}, \ \delta = -26^{\circ}, \ v_G = 19 \ \mathrm{km \ s^{-1}}$	1781–1807	600
		1974 Jan 13 18:03	1 hr	$\alpha = 290^{\circ}, \delta = -24^{\circ}, v_G = 27 \text{ km s}^{-1}$	1812	60
		1983 Jul 6 04:06	12 hr	$\alpha = 284^{\circ}, \delta = -21^{\circ}, v_G = 24 \text{ km s}^{-1}$	1822-1877	2800
		1984 Jan 1 23:47	8 hr	$\alpha = 283^{\circ}, \ \delta = -25^{\circ}, \ v_G = 24 \ \mathrm{km \ s^{-1}}$	1822-1872	7300
		1984 Jul 1 13:41	6 hr	$\alpha = 282^{\circ}, \delta = -21^{\circ}, v_G = 25 \text{ km s}^{-1}$	1887-1892	380
		1989 Jul 7 05:51	8 hr	$\alpha = 285^{\circ}, \delta = -21^{\circ}, v_G = 24 \text{ km s}^{-1}$	1822-1857	90
		1990 Jan 1 05:06	6 hr	$\alpha = 283^{\circ}, \delta = -25^{\circ}, v_G = 24 \text{ km s}^{-1}$	1822-1867	11000
		1995 Jan 9 15:47	4 hr	$\alpha = 288^{\circ}, \ \delta = -25^{\circ}, \ v_G = 26 \ \mathrm{km \ s^{-1}}$	1827-1887	1000

Note. Also listed is the clone's orbit in 1770. The table is arranged by the increment of the clone's perihelion distance q in 1770.

The intensity of meteor activity can be modeled from the dust production rate of the comet. Judging from the total magnitude, D/Lexell is about 10 times more active than comet 55P/Tempel-Tuttle (of which $M_1 = 10.0$ according to the JPL Small Body Database), the well-studied parent comet of the Leonid meteor shower; therefore, we multiply the dust production rate of P/Tempel-Tuttle (derived by Vaubaillon et al. 2005) by 10, which gives a dust production rate of about 10¹² kg per orbit, and take it as the dust production rate of D/Lexell. The strength of meteor activity is most straightforwardly measured by the Zenith Hourly Rate (ZHR), the number of meteors per hour that an observer would see providing that the sky is dark and clear, and that the radiant is at zenith. We identify significant meteor showers that are likely to be noticed and calculate their peak time as well as the corresponding ZHR, following the technique described by Vaubaillon et al. (2005).

The result, tabulated in Table 6, clearly shows the transition of timings and intensities of meteor showers across the orbital space of the clones. Clones with q close to or larger than the nominal (clones 6-10) tend to produce stronger meteor showers, typically associated with the materials released in the 19th century; clones with q smaller than the nominal (clones 1–5) produce meteor showers associated with the material released in 1770 and 1776. Because the dynamical state of D/Lexell was only relatively well known in 1767-1779, i.e., between the two close encounters to Jupiter prior to and right after the observed 1770 apparition, meteor activity from these two apparitions provided critical diagnostic information about the exact trajectory of the comet. For showers associated with the 1770-1776 ejections from clones 1–5, the radiant would have been conveniently situated in the constellation of Ophiuchus, which is easily observable in the summer months that the meteor showers are predicted to occur; for clones 2-5, meteor showers are expected to be moderately strong (as a comparison, the annual Perseid meteor shower has ZHR = 100) and long-lasting thanks to the slow encounter speed and the shallow orbit of the parent. Therefore, we believe that the meteors from the 1770 and 1776 apparitions could have been noticeable even by observers of the Age of Enlightenment had D/ Lexell been placed on the right orbit. On the other hand, clones 6-10 produce frequent meteor showers, with many surpassing storm level (showers with ZHR > 1000 are defined as meteor storms), which should be easily noticeable by unaided observers.

We search for modern and historic sightings of the predicted showers. The showers in the late 19th to 20th century are relatively easy to examine due to the abundance of data; the 18th century ones are particularly challenging. One way to respond to this challenge is to consult Chinese chronicles, which have a reputation of being the most complete records for pre-modern astronomical showers. However, we note that even with Chinese records, the examination would be far from exhaustive, partially because Chinese astronomers stopped recording meteor phenomena on a regular basis after around 1650, as European missionaries introduced Aristotle's theory about meteors to royal Chinese astronomers, which was quietly accepted by the latter. Nevertheless, we diligently examine the Chinese chronicles, including the Draft History of Qing, the draft¹⁰ of the official history of the Qing dynasty (1644–1911), Veritable Records of the Qing, as well as local, unofficial accounts. We do not find any records that match the predicted timing—either among modern records of 20th century showers or Chinese chronicles for the 1781 event. This suggests two scenarios: either Chinese astronomers missed or did not record the 1781 event, or D/Lexell became inactive before ~1800.

Compared to historic observations, contemporary meteor surveys such as the Canadian Meteor Orbit Radar (Brown et al. 2008) and Cameras for Allsky Meteor Surveillance (Jenniskens et al. 2011) have much better sensitivity and consistency despite having shorter temporal coverage. To investigate meteor activity that may be detectable by contemporary and future meteor surveys, we rerun the aforementioned simulation with the same set of clones, except that the meteoroid size range is extended to 0.5 mm and the integration is continued to the year 2050. As shown in Table 7, we find that half of the clones (clones 6-10) would have produced significant meteor showers in recent years. We then search the IAU Meteor Data Center, the global clearinghouse for meteor shower detections (Jopek & Kaňuchová 2017), without finding any matching records. This suggests that the true orbit of D/Lexell likely did not resemble that of any of clones 6-10. If D/Lexell was on a smaller q orbit, the dynamics of the resulting meteoric materials would be much more sensitive to the details of the close approaches to Jupiter, even though the parent would likely remain in a short-period orbit (Figure 8). As can be seen in Table 7, the meteor showers originating from clones with smaller q (clones 0–5) have few similarities, implying that the dynamical evolution of the materials varies wildly from one clone to another. Simulation of clones on a denser grid over the orbital space will bring a clearer picture but is more computationally demanding. At this stage, we tentatively conclude that meteors potentially originating from a lower-q D/Lexell will arrive in August to September from southerly radiants, and the speed will be very low.

 $[\]overline{^{10}}$ The project was put to an end in 1930 due to the Chinese Civil War and was never completed.

 Table 7

 Predicted Significant Meteor Showers in 2000–2050 Originating from the 10 Clones over the Apparitions of 1770 and 1776

Clone	D_{SH} to Nominal Orbit	Center Time (UT)	Duration	Geocentric Radiant	Trail	ZHR
1	0.0016	2025 Sep 25 03:10	1 day	$q = 0.6742 \text{ au}, e = 0.7872, i = 1.55^{\circ}$ $\alpha = 214^{\circ}, \delta = -53^{\circ}, v_G = 13 \text{ km s}^{-1}$	1770, 1776	5
2	0.0012	2030 Aug 15 20:27	12 hr	$q = 0.6742$ au, $e = 0.7867$, $i = 1.55^{\circ}$ $\alpha = 254^{\circ}$, $\delta = +10^{\circ}$, $v_G = 11$ km s ⁻¹	1776	30
3	0.0012		n/a	$q = 0.6744$ au, $e = 0.7868$, $i = 1.55^{\circ}$		
4	0.0011		n/a	$q = 0.6744$ au, $e = 0.7867$, $i = 1.56^{\circ}$		
5	0.0010		,	$q = 0.6744$ au, $e = 0.7866$, $i = 1.55^{\circ}$		
5	0.0010	2043 Sep 22 14:46	6 hr	$\alpha = 219^{\circ}, \ \delta = -46^{\circ}, \ v_G = 12 \text{ km s}^{-1}$	1770	70
6	0.0005			$q = 0.6746$ au, $e = 0.7851$, $i = 1.55^{\circ}$		
		2005 Jul 3 03:28	1 hr	$\alpha = 283^{\circ}, \delta = -21^{\circ}, v_G = 25 \mathrm{km \ s}^{-1}$	1776	100
		2026 Aug 16 15:58	2 hr	$\alpha = 305^{\circ}, \delta = -23^{\circ}, v_G = 16 \text{km s}^{-1}$	1776	5
		2041 Jan 13 07:04	1 hr	$\alpha = 290^{\circ}, \delta = -24^{\circ}, v_G = 27 \text{km s}^{-1}$	1770	200
Nominal o	orbit of D/Lexell in 1770: $q =$	= 0.6746 au, $e = 0.7856$, $i =$	= 1.55°			
7	0.0006			$q = 0.6747$ au, $e = 0.7851$, $i = 1.55^{\circ}$		
		2005 Jul 3 03:00	1 hr	$\alpha = 283^{\circ}, \ \delta = -21^{\circ}, \ v_G = 25 \text{ km s}^{-1}$	1770, 1776	100
		2005 Sep 24 12:38	3 hr	$\alpha = 306^{\circ}, \ \delta = -22^{\circ}, \ v_G = 10 \text{ km s}^{-1}$	1776	10
		2031 Jan 13 15:17	3 hr	$\alpha = 290^{\circ}, \ \delta = -24^{\circ}, \ v_G = 26 \text{ km s}^{-1}$	1776	10
		2036 Jan 14 04:47 2041 Jan 13 20:56	2 hr 6 hr	$\alpha = 291^{\circ}, \ \delta = -24^{\circ}, \ v_G = 26 \text{ km s}^{-1}$ $\alpha = 291^{\circ}, \ \delta = -24^{\circ}, \ v_G = 27 \text{ km s}^{-1}$	1770, 1776 1770, 1776	10 500
8	0.0011	2011 3411 13 20.30	0 111	$q = 0.6749$ au, $e = 0.7846$, $i = 1.55^{\circ}$	1770, 1770	
0	0.0011	2005 Jan 5 19:01	1 day	q = 0.0749 ati, e = 0.7840, t = 1.33 $\alpha = 286^{\circ}, \delta = -25^{\circ}, v_G = 25 \text{ km s}^{-1}$	1770, 1776	30
		2005 Jul 3 03:21	1 day	$\alpha = 283^{\circ}, \ \delta = -23^{\circ}, \ v_G = 25 \text{ km s}^{-1}$ $\alpha = 283^{\circ}, \ \delta = -21^{\circ}, \ v_G = 25 \text{ km s}^{-1}$	1770, 1776	600
		2016 Jan 6 17:22	12 hr	$\alpha = 286^{\circ}, \ \delta = -25^{\circ}, \ v_G = 25 \text{ km s}^{-1}$ $\alpha = 286^{\circ}, \ \delta = -25^{\circ}, \ v_G = 25 \text{ km s}^{-1}$	1770, 1776	30
		2016 Jul 3 12:00	1 day	$\alpha = 283^{\circ}, \ \delta = -21^{\circ}, \ v_G = 24 \text{ km s}^{-1}$	1770, 1770	10
		2030 Jun 27 14:16	1 day	$\alpha = 280^{\circ}, \ \delta = -21^{\circ}, \ v_G = 26 \text{ km s}^{-1}$	1776	200
		2031 Jan 13 15:39	1 day	$\alpha = 291^{\circ}, \delta = -24^{\circ}, v_G = 26 \mathrm{km \ s}^{-1}$	1770, 1776	50
		2035 Jun 27 18:43	1 day	$\alpha = 280^{\circ}, \delta = -21^{\circ}, v_G = 26 \mathrm{km s^{-1}}$	1776	10
		2036 Jan 14 05:43	1 day	$\alpha = 291^{\circ}, \delta = -24^{\circ}, v_G = 27 \text{ km s}^{-1}$	1770, 1776	300
		2041 Jan 14 00:55	12 hr	$\alpha = 291^{\circ}, \delta = -24^{\circ}, v_G = 27 \text{ km s}^{-1}$	1770, 1776	1600
		2045 Jun 28 11:24	6 hr	$\alpha = 281^{\circ}, \delta = -21^{\circ}, v_G = 26 \mathrm{km \ s^{-1}}$	1776	100
		2046 Jun 26 06:06	12 hr	$\alpha = 280^{\circ}, \ \delta = -21^{\circ}, \ v_G = 27 \text{ km s}^{-1}$	1776	500
		2050 Jun 29 01:38	8 hr	$\alpha = 281^{\circ}, \ \delta = -21^{\circ}, \ v_G = 26 \ \mathrm{km \ s^{-1}}$	1776	400
9	0.0015			$q = 0.6749$ au, $e = 0.7841$, $i = 1.55^{\circ}$		
		2005 Jan 8 21:45	12 hr	$\alpha = 288^{\circ}, \ \delta = -25^{\circ}, \ v_G = 26 \text{ km s}^{-1}$	1770, 1776	30
		2005 Jul 3 03:41	1 day	$\alpha = 283^{\circ}, \ \delta = -21^{\circ}, \ v_G = 25 \text{ km s}^{-1}$	1770	100
		2015 Jul 4 08:56 2016 Jan 6 14:06	2 hr 1 day	$\alpha = 284^{\circ}, \ \delta = -21^{\circ}, \ v_G = 25 \text{ km s}^{-1}$ $\alpha = 286^{\circ}, \ \delta = -25^{\circ}, \ v_G = 25 \text{ km s}^{-1}$	1770, 1776 1770	40 100
		2016 Jul 2 14:49	1 day	$\alpha = 284^{\circ}, \ \delta = -23^{\circ}, \ v_G = 25 \text{ km s}^{-1}$ $\alpha = 284^{\circ}, \ \delta = -21^{\circ}, \ v_G = 25 \text{ km s}^{-1}$	1770, 1776	60
		2025 Jun 30 12:08	8 hr	$\alpha = 282^{\circ}, \ \delta = -21^{\circ}, \ v_G = 23^{\circ} \text{km s}^{-1}$ $\alpha = 282^{\circ}, \ \delta = -20^{\circ}, \ v_G = 26^{\circ} \text{km s}^{-1}$	1776	300
		2031 Jan 8 09:12	1 hr	$\alpha = 288^{\circ}, \ \delta = -25^{\circ}, \ v_G = 25 \text{ km s}^{-1}$	1770, 1776	30
		2036 Jan 15 16:41	1 day	$\alpha = 292^{\circ}, \ \delta = -24^{\circ}, \ v_G = 27 \text{ km s}^{-1}$	1776	200
		2050 Jun 28 17:40	3 hr	$\alpha = 281^{\circ}, \ \delta = -21^{\circ}, \ v_G = 26 \ \mathrm{km \ s^{-1}}$	1776	300
10	0.0016			$q = 0.6750$ au, $e = 0.7840$, $i = 1.54^{\circ}$		
		2005 Jul 2 21:37	12 hr	$\alpha = 283^{\circ}, \delta = -21^{\circ}, v_G = 25 \text{ km s}^{-1}$	1770	200
		2016 Jan 6 01:03	1 day	$\alpha = 286^{\circ}, \ \delta = -25^{\circ}, \ v_G = 25 \text{ km s}^{-1}$	1770	90
		2031 Jan 8 08:14	1 hr	$\alpha = 288^{\circ}, \ \delta = -25^{\circ}, \ v_G = 25 \text{ km s}^{-1}$	1770, 1776	10
		2035 Jun 28 10:10	10 hr	$\alpha = 281^{\circ}, \ \delta = -21^{\circ}, \ v_G = 26 \text{ km s}^{-1}$	1776	300
		2036 Jan 16 01:53	6 hr	$\alpha = 292^{\circ}, \ \delta = -24^{\circ}, \ v_G = 27 \text{ km s}^{-1}$	1776	300
		2041 Jan 14 10:23	10 hr	$\alpha = 291^{\circ}, \ \delta = -24^{\circ}, \ v_G = 27 \text{ km s}^{-1}$	1776	300
		2046 Jun 26 06:05 2050 Jun 28 17:53	15 hr 3 hr	$\alpha = 280^{\circ}, \ \delta = -21^{\circ}, \ v_G = 27 \text{ km s}^{-1}$ $\alpha = 281^{\circ}, \ \delta = -21^{\circ}, \ v_G = 26 \text{ km s}^{-1}$	1776 1776	400 300
		2030 Juli 20 17:33	3 III	$\alpha - 201$, $\sigma = -21$, $\sigma = 20$ km s	1//0	300

Note. Also listed is the clone's orbit in 1770. The table is arranged by the increment of the clone's perihelion distance q in 1770.

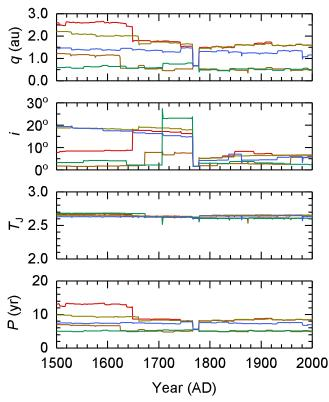


Figure 8. Evolutionary paths of clones 1–5 over 1500–2000 AD assuming no non-gravitational effect.

6. Conclusion

We reviewed the case of long-lost comet D/Lexell, mainly based on a reanalysis of the observations taken by Charles Messier. We recalculated the orbit of D/Lexell and deduced the associated orbital covariance matrix, an important quantity that helped us to investigate the likely trajectory of the comet, especially after its close encounter with Jupiter in 1779. We found that there was a 98% probability that D/Lexell has remained in the inner solar system. This conclusion remains valid even if a significant degree of non-gravitational effect is considered.

From Messier's observations, we deduced that D/Lexell was one of the largest near-Earth comets currently known, with a nucleus of the order of 10 km in diameter. The activity of the comet was close to the average within the cometary population. The large size of the nucleus suggested that if D/Lexell remained in the inner solar system, it should have been detected, either as an active comet or as an asteroid in disguise. The first scenario had been discussed throughout the 19th century and was concluded to be unlikely; we investigated the second scenario by looking among the known asteroids for orbital similarities with D/Lexell. We found asteroid 2010 JL₃₃ has a similar orbit to D/Lexell. A test with the NEO population model suggested that the probability of chance alignment between D/Lexell and 2010 JL₃₃ is 0.8%. We unsuccessfully attempted to derive a unique orbital solution (including nongravitational effects) that links D/Lexell and 2010 JL₃₃. We noted that the orbital solution was extremely dependent to the details of D/Lexell's close approaches to Jupiter; therefore, the case concerning the relation between 2010 JL₃₃ and D/Lexell is far from conclusive.

We also simulated the dust footprint produced by a set of orbital clones of D/Lexell and found that, under certain circumstances, the footprint would be detectable at the Earth as one or more meteor showers. Clones with larger perihelion distances compared to the nominal orbit produced stronger (exceeding storm level) and more frequent meteor showers; clones with smaller perihelion distances were found to be more sensitive to close encounters with Jupiter and produced fewer meteor showers. The absence of strong meteor showers compatible with the predicted configuration suggests that the true orbit of D/Lexell resembles the latter case. This would make the dynamical evolution of associated meteoric materials more chaotic, while the parent would likely remain in a short-period orbit.

The evidence available at this stage does not allow for a conclusive statement to be made. 2010 JL₃₃ could well be D/Lexell itself or its descendant, but establishing a dynamical pathway that places D/Lexell onto the orbit of 2010 JL₃₃ while satisfying every detail is challenging. Even if a pathway can be found, it would be another challenge to demonstrate that such a pathway is a unique solution of the problem rather than an adhoc solution that merely satisfies our assumptions. Meanwhile, careful observations of the meteors potentially originating from D/Lexell could provide important diagnostic information that would not be otherwise retrievable, which could allow postfacto orbit improvement of D/Lexell even though the comet is long lost.

We thank the anonymous referee for his/her careful reading and valuable comments that help improve the manuscript. Q.-Z. is supported by the GROWTH project (National Science Foundation grant No. 1545949). P.W. is supported by the Natural Sciences and Engineering Research Council of Canada. M.-T. is supported by a NASA grant to David Jewitt. This work was made possible by the facilities of the Shared Hierarchical Academic Research Computing Network (SHARCNET:http://www.sharcnet.ca) and Compute/Calcul Canada. The authors wish to dedicate this work to Charles Messier (1730–1817), whom, besides inspiring the authors to draft this work, is most notable for publishing the celebrated Messier catalog, a compilation that has kept the authors busy during their stargazing sessions.

ORCID iDs

References

```
A'Hearn, M. F., Millis, R. C., Schleicher, D. O., Osip, D. J., & Birch, P. V. 1995, Icar, 118, 223
Blaauw, R. C., Cooke, W., Suggs, R. M., et al. 2011, MPBu, 38, 131
Brown, P., Weryk, R. J., Wong, D. K., & Jones, J. 2008, Icar, 195, 317
Bulirsch, R., & Stoer, J. 1966, NuMat, 8, 1
Burckhardt, J. K. 1807, Monatliche Correspondenz, 16, 504
Carusi, A., Kresáková, M., & Valsecchi, G. 1983, A&A, 127, 373
Carusi, A., Valsecchi, G. B., & Kresakova, M. 1982, A&A, 116, 201
Chandler, S. 1890, AJ, 10, 118
Chandler, S. C. 1889, AJ, 9, 100
Drummond, J. D. 2000, Icar, 146, 453
Everhart, E. 1967, AJ, 72, 1002
Everhart, E. 1985, in IAU Coll. 83, Dynamics of Comets: Their Origin and Evolution, ed. A. Carusi & G. B. Valsecchi (Dordrecht: Reidel), 185
Greenstreet, S. 2015, PhD thesis, Univ. British Columbia
```

```
Hughes, D. W. 1987, MNRAS, 226, 309
Hui, M.-T., Ye, Q.-Z., Knight, M., Battams, K., & Clark, D. 2015, ApJ,
  813, 73
Ishiguro, M. 2008, Icar, 193, 96
Jedicke, R., Granvik, M., Micheli, M., et al. 2015, in Asteroids IV, ed.
   P. Michel, F. E. DeMeo, & W. F. Bottke (Tucson, AZ: Univ. Arizona
  Press), 795
Jenniskens, P. 2017, P&SS, 143, 116
Jenniskens, P., Gural, P. S., Dynneson, L., et al. 2011, Icar, 216, 40
Jopek, T. J., & Kaňuchová, Z. 2017, P&SS, 143, 3
Kresakova, M. 1980, BAICz, 31, 193
Kronk, G. 1999, Cometography, Vol. 1 (New York: Cambridge Univ. Press)
   Ancient-1799
Le Verrier, U. 1844a, Comptes rendus de l'Académie des Sciences, 18, 826
Le Verrier, U. 1844b, Comptes rendus de l'Académie des Sciences, 19, 559
Lexell, A. J. 1778, Réflexions sur le Temps Périodique des Comètes
Mainzer, A., Grav, T., Bauer, J., et al. 2011, ApJ, 743, 156
Mainzer, A., Bauer, J., Grav, T., et al. 2014, ApJ, 784, 110
Marsden, B. G., Sekanina, Z., & Yeomans, D. 1973, AJ, 78, 211
McDonnell, J. A. M., Evans, G. C., Evans, S. T., et al. 1987, A&A, 187, 719
Meeus, J. H. 1991, Astronomical Algorithms (Richmond, VA: Willmann-Bell,
```

```
Messier, C. 1776, Memoirs de l'Academie Royale des Sciences, 597
Minor Planet Center 1995, MPC, 24597
Mommert, M., Harris, A., Mueller, M., et al. 2015, AJ, 150, 106
Nilsson, C. 1963, Obs, 83, 141
Olsson-Steel, D. 1988, A&A, 195, 338
Poor, C. L. 1905, PA, 13, 178
Snodgrass, C., Lowry, S. C., & Fitzsimmons, A. 2006, MNRAS, 373, 1590
Southworth, R., & Hawkins, G. 1963, SCoA, 7, 261
Stephenson, F. R., & Yau, K. K. C. 1985, JBIS, 38, 195
Tancredi, G., Fernández, J. A., Rickman, H., & Licandro, J. 2006, Icar,
  182, 527
van Nes, P. 1986, Ruimt, 35, 1
Vaubaillon, J., Colas, F., & Jorda, L. 2005, A&A, 439, 751
Wiegert, P., & Brown, P. 2004, EM&P, 95, 19
Yanoff, M., Duker, J., & Augsburger, J. 2009, Ophthalmology (Mosby:
  Elsevier)
Ye, Q.-Z., Brown, P. G., & Pokorný, P. 2016a, MNRAS, 462, 3511
Ye, Q.-Z., & Hui, M.-T. 2014, ApJ, 787, 115
Ye, Q.-Z., Hui, M.-T., Brown, P. G., et al. 2016b, Icar, 264, 48
Yeomans, D., Chodas, P., Sitarski, G., Szutowicz, S., & Królikowska, M.
  2004, in Comets II, ed. M. C. Festou, H. U. Keller, & H. A. Weaver
  (Tucson, AZ: Univ. Arizona Press), 137
```